



SHORTY

MID/FULLWIDTH

DESCRIPTION

FLAT WASHER Ø7/16 X 1.25" ZINC PLATED

HEX NUT 3/8-16 ZINC PLATE GR5

HEX BOLT 3/8-16 X 1.00 ZINC PLATE GR5

ITEM NO.	PART NUMBER	DESCRIPTION	QTY.		ITEM NO.	PART NUMBER	DESCRIPTION	QTY.
1	2JSP1830-01BS	SIGNATURE SHORTY SKID PLATE - BARE STEEL OPTION	1	1	1	2JSP1840-01BS	SIGNATURE MID/FULL WIDTH SKID PLATE - BARE STEEL OPTION	1
	2JSP1830-01BP	SIGNATURE SHORTY SKID PLATE - BLACK POWDER COAT OPTION		1		2JSP1840-01BP	SIGNATURE MID/FULL WIDTH SKID PLATE - BLACK POWDER COAT OPTION	
2	2JSP1800-03	CROSS MEMBER	1	1	2	2JSP1800-03	CROSS MEMBER	1
HARDWARE OR HARDWARE								

ITEM NO.

4


PART NUMBER

FW4318ZP

HN3816ZPGR5

B381616ZPGR5

ITEM NO.	PART NUMBER	DESCRIPTION	QTY.
3	FW4318ZP	FLAT WASHER Ø7/16 X 1.25" ZINC PLATED	8
4	HN3816ZPGR5	HEX NUT 3/8-16 ZINC PLATE GR5	2
5	HB381616ZPGR5	HEX BOLT 3/8-16 X 1.00 ZINC PLATE GR5	6



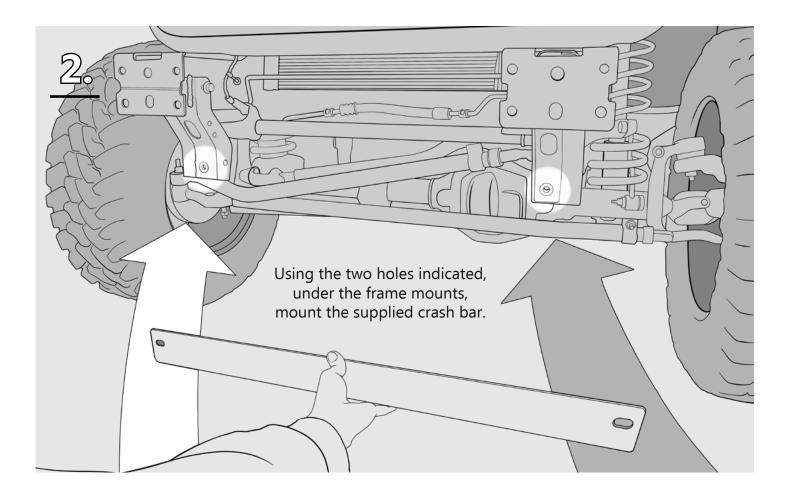
First remove the crash bar, there are two bolts holding it on. After the bolts are removed, you will shift the crash bar slightly up, then pull towards you to remove the tabs out of the opening.

QTY.

8

2

6





JL18FBSPSSINS - REV 1

03/16/18



HOLD UP THE SKID PLATE TO THE BOTTOM OF THE BUMPER AND SECURE IT IN PLACE USING THE BOLTS AND WASHERS PROVIDED. YOU WILL NEED A 9/16" SOCKET FOR THE JOB.

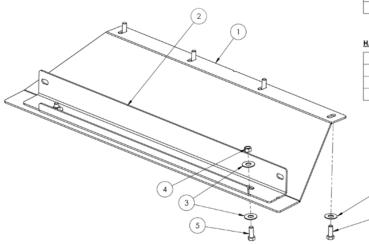


5.

SECURE THE SKIDPLATE TO THE LOWER CROSS MEMBER OF YOUR JK JEEP USING THE BOLTS AND WASHERS PROVIDED. YOU WILL NEED A 9/16" SOCKET FOR THIS JOB.



SHORTY



ITEM NO.	PART NUMBER	DESCRIPTION	QTY.
1	2JSP1830-01BS	SIGNATURE SHORTY SKID PLATE - BARE STEEL OPTION	1
	2JSP1830-01BP	SIGNATURE SHORTY SKID PLATE - BLACK POWDER COAT OPTION	
2	2JSP1800-03	CROSS MEMBER	1

HARDWARE

3

5

ITEM NO.	PART NUMBER	DESCRIPTION	QTY.
3	FW4318ZP	FLAT WASHER Ø7/16 X 1.25" ZINC PLATED	8
4	HN3816ZPGR5	HEX NUT 3/8-16 ZINC PLATE GR5	2
5	HB381616ZPGR5	HEX BOLT 3/8-16 X 1.00 ZINC PLATE GR5	6

NOTE:

1. JSP1830 = BARE STEEL OPTION 2. JSP1831 = BLACK POWDER COAT OPTION

SIGNATURE SERIES SHORTY BOLT ON SKID PLATE

JSP18-SEE NOTE



MID/FULLWIDTH

ITEM NO.	PART NUMBER	DESCRIPTION	QTY.
1	2JSP1840-01BS	SIGNATURE MID/FULL WIDTH SKID PLATE - BARE STEEL OPTION	1
	2JSP1840-01BP	SIGNATURE MID/FULL WIDTH SKID PLATE - BLACK POWDER COAT OPTION	
2	2JSP1800-03	CROSS MEMBER	1

HARDWARE

	ITEN
	\geq
	3
	J
3	\bigcirc
5 9 9	5

hardware				
ITEM NO.	PART NUMBER	DESCRIPTION	QTY.	
3	FW4318ZP	FLAT WASHER Ø7/16 X 1.25" ZINC PLATED	8	
4	HN3816ZPGR5	HEX NUT 3/8-16 ZINC PLATE GR5	2	
5	HB381616ZPGR5	HEX BOLT 3/8-16 X 1.00 ZINC PLATE GR5	6	

NOTE:

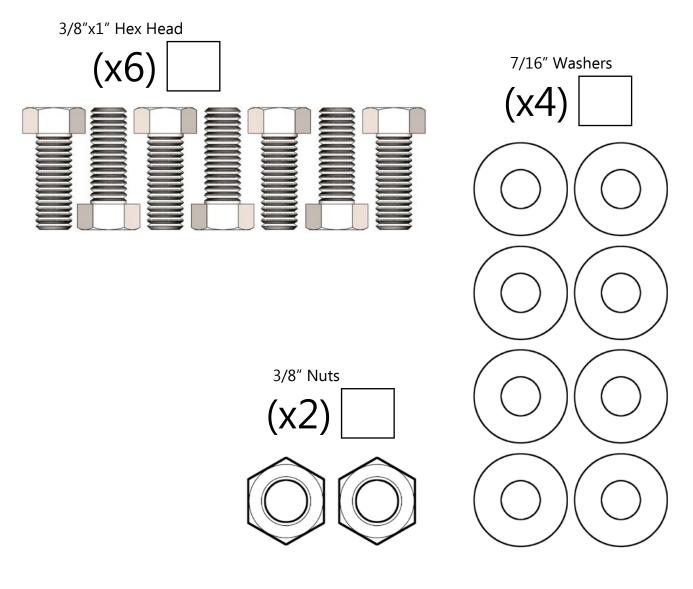
1. JSP1840 = BARE STEEL OPTION 2. JSP1841 = BLACK POWDER COAT OPTION

SIGNATURE SERIES MID/FULL WIDTH BOLT ON SKID PLATE

JSP18-SEE NOTE



*please check contents when opening/assembling package



Assembled By :	
,	

Date : _____